

The Westchester

Wall Mount



To place your order, check one box per section. For accessories & customizations, choose as many as you would like.

Color







Matte Black Exterior Matte Black Interior



Brass Interior



Navy Blue Exterior White Interior



Navy Blue Exterior Navy Blue Interior



Navy Blue Exterior Brass Interior



Dark Bronze Exterior White Interior



Dark Bronze Exterior Dark Bronze Interior



Dark Bronze Exterior **Brass Interior**



Modern Gray Exterior White Interior



Modern Gray Exterior Modern Gray Interior



Modern Gray Exterior **Brass Interior**



Hunter Green Exterior White Interior



Hunter Green Exterior Hunter Green Interior



Hunter Green Exterior Brass Interior



Cream Exterior Cream Interior



Cream Exterior Brass Interior



White Exterior White Interior



Gray Blue Exterior White Interior



Gray Blue Exterior Gray Blue Interior



Gray Blue Exterior Brass Interior



Green Exterior White Interior



Red Exterior White Interior



Black Exterior White Interior

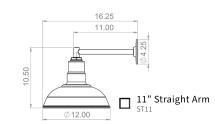


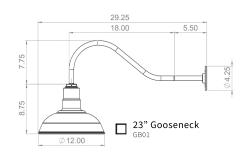
Galvanized Exterior Galvanized Interior

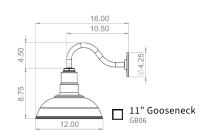


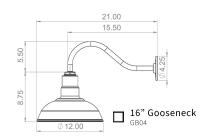
Custom Color

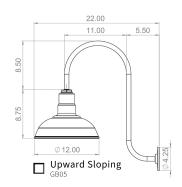
Mount

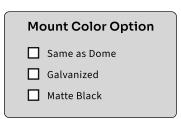












Accessories & Customizations

Marine Grade Powder Coating

Formulated to withstand UV exposure & saltwater erosion.

6" Mounting Plate

Covers more surface than the standard 4" mounting plate.

Dusk to Dawn Sensor

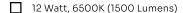
Enables the light to automatically turn on at night & off during the

4" Bell Box - Electrical Box

Hides wire clutter, even on an exterior wall, with our heavy-duty electrical box.

☐ E26 Dimmable LED Light Bulb





22 Watt, 6500K (2500 Lumens)









